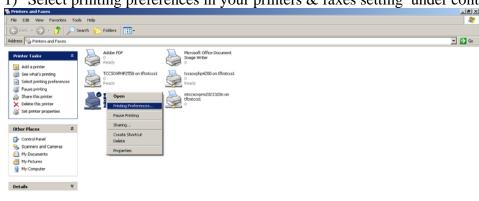
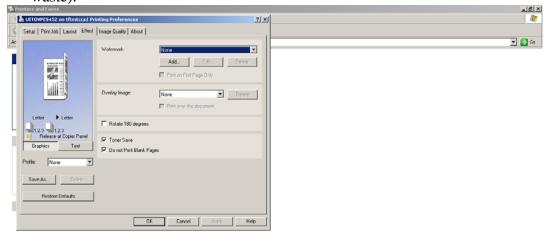
## **Toshiba Printer/Copy Machine**

1) Select printing preferences in your printers & faxes setting under control panel\*

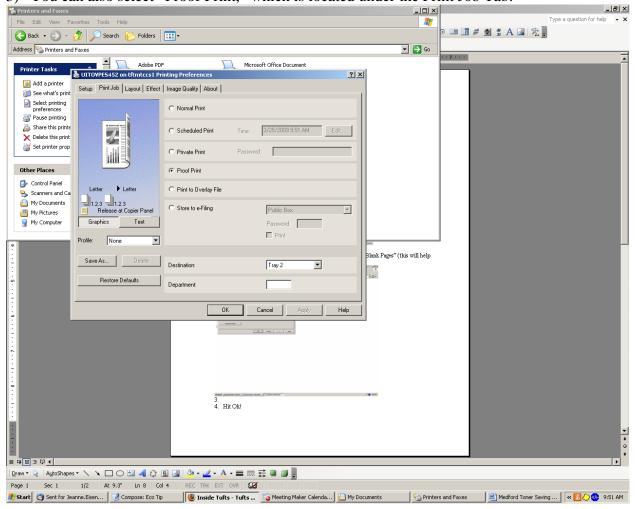


2) Select "Effect" and choose "Toner Save" and "Do Not Print Blank Pages" (this will help save paper waste).

« 🥙 3:08 PM



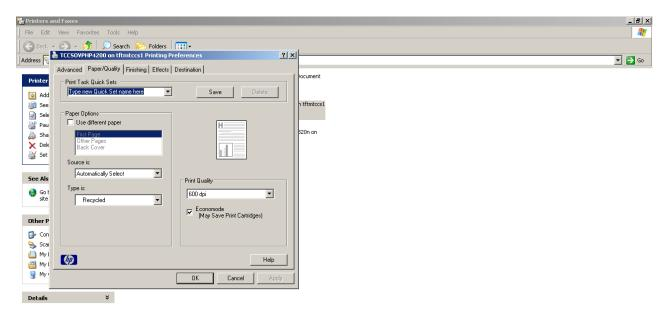
3) You can also select "Proof Print," which is located under the Print Job Tab:



4) Select OK and you will save toner each time you print.

## **Most HP Printers**

- 1) \*Repeat step 1 above
- 2) Select the Paper/Quality Tab on the top and choose "Economode"





3) Select OK and you will save toner each time you print.